LSU SYSTEM

Deposit and Collateral Report For the Quarter Ended December 31, 2013

Deposits Requiring Posting of Collateral:	-	Demand Deposit Sweep/MMA Repurchase	Certificates of Deposit	Total Deposits in Financial Institutions	Collateral (1)
LSU A & M and Health Sciences Ctr New Or	leans				
Chase - LSU, Health Plan Premium		44,931,622		\$44,931,622	82,910,938
Capital One CCD Program - LSU			18,000,000	\$18,000,000	21,957,940
Chase-HSCNO		29,276,780	18,600	\$29,295,380	33,944,164
Capital One - LSU-A		4,076,019		\$4,076,019	7,706,589
St. Landry Bank - LSU-E		274,355		\$274,355	1,000,855
To	otal	\$78,558,776	\$18,018,600		\$147,520,486
Health Sciences Center Shreveport					
US Bank		\$3,392		\$3,392	\$250,000
Raymond James		3		\$3	
Regions Bank-EA Conway		7,218,243		\$7,218,243	7,206,028
Regions Bank-Huey P Long		15,691,570		\$15,691,570	16,024,754
Regions Bank-Shreveport		112,193,850		\$112,193,850	115,501,716
Regions Bank-Shreveport Endowment Fds		3,946,660		\$3,946,660	0
To	otal	\$139,053,719	\$0	\$139,053,719	\$138,982,498
LSUHSC HCSD JP Morgan Chase J. P. Morgan Chase (MCLNO Trust Fund) Capital One (MCLNO Trust Fund)	_	107,433,752 5,137,966 2,053,993		\$107,433,752 \$5,137,966 \$2,053,993	10,007,527 1,806,595
To	otal	\$114,625,711		\$114,625,711	\$11,814,122
LSU - Shreveport Campus Federal Credit Union			\$100,000	\$100,000	\$250,000
Regions Bank			φ100,000	Ψ100,000	Ψ230,000
Capital One (Hibernia National Bank)	_	867,552		\$867,552	8,092,988
To	otal _	\$867,552	\$100,000	\$967,552	\$8,342,988
Total Requiring Collateral		\$333,105,758	\$18,118,600	\$351,224,358	\$306,660,094
Deposits In Trust or Federal Obligations No Repo's (Bank of New York)	t Requ	uiring Collateral			
One Group US Treasury Securities (2)		72 200 055		\$70,000,055	
Federated Money Markets		73,368,055		\$73,368,055	
Federated Funds-Treas. Oblig. (2)	Tata!	80,492	<u>^</u>	\$80,492	
	Total	\$73,448,547 \$406,554,305	\$0	<u> </u>	
Total Depo	osits	\$406,554,305	\$18,118,600	\$424,672,905	

⁽¹⁾ Collateral amounts include FDIC coverage of \$250,000 on Demand Deposits, \$250,000 on CD's and \$250,000 by the National Credit Union Share Insurance Fund on deposits with Campus Federal Credit Union.

⁽²⁾ One Group & Federated Funds are no-load, open ended mutual funds investing is U.S. Treasury obligations.

LSU System Investment Summary For the Year Ended December 31, 2013

District Funds	For the Year Ended December 31, 2013									
Surrent Funds			As of 9	/30/2013	As of 12	2/31/2013	As of 3	/30/2014	As of 06	6/30/2014
Cardenswerp Carden	Fund Description	Value	Cost	Market Value	Cost	Market Value	Cost	Market Value	Cost	Market Value
Marchy Maries Accounter Report S \$16.708 S \$2.711.001 S \$7.11.001 S \$1.031.100 S \$1.00.000 S \$1.00.0	Current Funds									
Confession of Deposed Confession of Confes										\$0
Section Sect										\$0
Sepancy Securities Securiti										\$0
Security										\$0
South Securities (C)										\$0
Sear Municip Fundes Sear Month Fundes Sear Month Fundes Sear Month Fundes Sear Month (C)										\$0
Multipopal Bronds (E) \$46,853.778 \$46,853.778 \$46,853.778 \$47,552.708 \$14,358.679 \$0 \$0 \$0 \$0 \$0 \$0 \$0 \$										\$0 \$0
Size Particular Securities Size										\$0
15 Gay Related Securities 750										
Total microwment Funds \$755,386,355 \$755,386,355 \$756,893,120 \$775,892,521 \$5 0 \$		\$120,703,302							\$0 \$0	\$0
Endowment Funds		\$755 836 361								
Case Sevence		ψ1 00,000,001	ψ1 00,00 ⁻¹ ,000	\$100,000,000	ψ1 00,000,120	ψ112,102,001	ΨŪ	Ψ0	Ψ	
Concess Conc									•	
Certification of Deposit S16,000										\$0
Securities (C)									\$0	\$0
Figure y Paccentries (C)										\$0
Securities Sec										\$0
Multial Fluids										\$0
Municipal Bonds (E)										\$0
Section Comparison Compar			φο 1,740,620							\$0
Total \$79,210,274 \$77,697,764 \$80,366,878 \$79,228,002 \$82,422,337 \$0 \$0 \$0 \$0 \$0 \$0 \$0 \$			\$5,057,025							
Differ Funds										
SeathSweeps SeathSite Se		φι 3,210,214	φιι,031,104	φυυ,3υ3,070	φ1 0,220,03Z	ψυ ∠,4∠∠, 037	φυ	φU	\$0	, Ju
Money Marker Accounts/Repos (A) 591/592/346 \$67/984/730 \$67/984/730 \$71/322/606 \$71/322/606 \$0 \$0 \$0 \$0 \$0 \$0 \$0	Other Funds		<u> </u>	<u></u>	_	<u>. </u>				
Treasury Notes S71,159,729 S71,237,730 S71,232,617 S83,327,601 S83,327,601 S83,327,601 S93,327,601										\$0
Signory Securities (B) 523,167,627 523,105,214 523,042,254 522,848,651 50 50 50 50 50 50 50									\$0	\$0
Sequence C S448,136 S4,988 S426,758 S4,988 S501,992 S0 S0 S0 S0 S0 S0 S0 S									\$0	\$0
SG Over Related Securities \$286.109 \$251.411 \$251.411 \$80.492 \$80.492 \$0 \$0 \$0 \$0 \$0 \$0 \$0 \$									\$0	\$0
Total Sing 5(16,314) 4 3199,772,708 5710,778,405 5710,738,2900 570,382,900 50 50 50 50 50 50 50 50 50 50 50 50 5										
Strand Total										
Deposits in Financial Institutions Total CanhibrographMA/Reposit \$41,082.736 \$349,383.347 \$349,383.344 \$406,473.813 \$406,473.813 \$0.00										
Total Carlifactes of Deposit S18,118,618,600 \$18,118,600 \$	Grand Total	\$1,028,661,949	\$1,011,405,395	\$1,005,909,819	\$1,035,504,112	\$1,025,234,734	\$0	\$0	\$0	\$0
Total Certificates of Deposit US 600 S18,118,600 S18,118,600 S18,118,600 S0 S	Deposits in Financial Institutions									
US GOV Related Securities S228.109 \$251,411 \$251,411 \$80,492 \$80,492 \$0 \$0 \$0 \$0 \$0 \$0 \$0 \$	Total Cash/Sweeps/MMA/Repos	\$431,082,736								\$0
Total Deposits \$449,487,445 \$367,753,355 \$3367,753,355 \$424,672,905 \$0 \$0 \$0 \$0 \$0 \$0 \$0									\$0	\$0
State Stat										
Treasury Notes \$71,159,729 \$71,237,730 \$71,232,617 \$68,392,785 \$68,382,825 \$0 \$0 \$0 \$0 \$0 \$0 \$0 \$0 \$0 \$0 \$0 \$0 \$0		\$449,487,445	\$367,753,358	\$367,753,355	\$424,672,905	\$424,672,905	\$0	\$0	\$0	\$0
Securities (B) Secu		674 450 700	674 007 700	674 000 047	#00 000 7 00	#00 000 00F	00	0.0	# 0	00
Agency Securities (B)										\$0
\[\sqrt{sqrtaged} Backed Securities \(\)										\$0
Squity Securities (C) \$13,001,209 \$6,588,564 \$9,227,095 \$39,994,234 \$0 \$0 \$0 \$0 \$0 \$0 \$0 \$										\$0
Sond Mutual Funds										\$0
Mutual Funds										0.0
Municipal Bonds (E) \$62,503,938 \$49,930,695 \$44,659,763 \$47,352,704 \$0 \$0 \$0 \$0 \$0 \$0 \$0										
Stock Stoc		·							\$0 \$0	\$0
S79,174,504 \$643,652,037 \$638,156,644 \$658,183,911 \$642,938,876 \$0 \$0 \$0 \$0 \$0 \$0 \$0 \$									\$0	\$0
Stand Related Campuses										
SUrrent Funds Survey Sur	Grand Total									\$0
Courrent Funds		. , ,,	, , , , , , , , , , , , , , , , , , , ,	, , , , , , , , , , , , , , , , , , , ,	, , , , , , , , , , , , , , , , , , , ,	. , . , , , , .	7.0			,,,,,,,,,,,,,,,,,,,,,,,,,,,,,,,,,,,,,,,
Money Market Accounts/Repos (A) 108,699 2,701,041 2,701,041 1,921,158 1,921,158 1,921,158 1,900,000 18,000 18,000	Current Funds									
Money Market Accounts/Repos (A) 108,699 2,701,041 2,701,041 1,921,158 1,921,158 1,921,158 1,900,000 18,000 18,000	Cash/Sweeps	75.864.104	48.799.731	48.799.731	\$78.558.776	\$78.558.776				
18,000,000	Money Market Accounts/Repos (A)									1
CMO's 6,838,023 5,807,815 6,067,180 5,245,488 5,474,505	Certificates of Deposit									1
Agency Securities (B)	CMO's									
Mortgaged Backed Securities 34,052,624 27,244,287 426 426 0 549 426 0 549 426 0 549 426 0 549 426 0 549 426 0 549 426 0 549 426 0 549 426 0 549 426 0 549 426 0 549 426 0 549 42,476,899 44,077,753 47,370,855 43,176,432 45,666,700 40,765,108 40,765,10	Agency Securities (B)									
Equity Šecurities (C)	Mortgaged Backed Securities									
Sand Mutual Funds 43,292,425 46,697,531 43,512,732 46,697,531 42,476,899 40,765,108 44,077,753 47,370,855 43,176,432 45,666,700 40,765,108 40,765,10	Equity Securities (C)				0					1
Municipal Bonds (E) 44,077,753 47,370,855 43,176,432 45,666,700 40,765,108 Corporate Bonds (D) \$465,855,251 \$514,321,940 \$507,006,248 \$513,339,777 \$500,476,482 \$0 \$0 Endowment Funds Cash/Sweeps Money Market Accounts/Repos (A) 32,713 172,532 172,532 114,291 114,291 114,291 Certificates of Deposit Agency Securities (B) 9,134,995 10,132,660 18,600 18,600 18,600 18,600 18,600 18,600 9,880,957 9,481,637 5057,835 5,191,743 5057,835 5,191,743 5057,835 5,191,743 5057,835 5,191,743 5057,835 5,191,743 5057,835 5,191,743 5057,835 5,191,743 5057,835 5,191,743 5057,835 5,191,743 5057,835 5,191,743 5057,835 5,191,743 5057,835 5,191,743 5057,835 5,191,743 5057,835 5,191,743 5057,835 5,191,743 5057,835 5,191,743 5057,835 5,191,743 5057,835 5,191,743 5057,835 5,191,	Bond Mutual Funds				46,697,531					1
Total 119,354,482 138,128,092 139,046,962 138,433,062 138,461,103	Municipal Bonds (E)									
Endowment Funds Cash/Sweeps Money Market Accounts/Repos (A) 32,713 172,532 172,532 114,291 114,291 114,291 24,3600 18,	Corporate Bonds (D)	119,354,482								
Cash/Sweeps Money Market Accounts/Repos (A) 32,713 172,532 172,532 114,291 114,	Total	\$465,855,251	\$514,321,940	\$507,006,248	\$513,339,777	\$500,476,482	\$0	\$0	\$0	\$0
Cash/Sweeps Money Market Accounts/Repos (A) 32,713 172,532 172,532 114,291 114,	Endowment Funds									
Money Market Accounts/Repos (A) 32,713 172,532 172,532 114,291 114,291 14,600 18,600										
Certificates of Deposit Agency Securities (B)		32 713	172 532	172 532	114 291	114 291				
Agency Securities (B) 9,134,995 10,132,660 10,084,941 10,132,660 9,880,957 6,575,500 8,790,547 6,575,500 9,481,637 5,007,040 5,057,835 5,191,743 523,340,646 \$21,957,127 \$24,336,660 \$21,898,886 \$24,687,228 \$0 \$0 \$0 \$0 \$0 \$0 \$0 \$0 \$0 \$0 \$0 \$0 \$0										
Equity Securities (C) 8,385,413 6,575,500 8,790,547 6,575,500 9,481,637 5,768,925 5,057,835 5,270,040 5,057,835 5,191,743 Total \$23,340,646 \$21,957,127 \$24,336,660 \$21,898,886 \$24,687,228 \$0 \$0 \$0 \$0 Other Funds Money Market Accounts/Repos (A) 71,159,729 71,237,730 71,232,617 68,392,760 68,382,825 Agency Securities (B) 23,167,627 23,105,214 23,094,254 23,105,214 22,884,651 Total \$177,763,827 \$154,135,992 \$154,119,919 \$154,462,812 \$154,232,314 \$0 \$0										1
Corporate Bonds (D) 5,768,925 5,057,835 5,270,040 5,057,835 5,191,743										1
Total \$23,340,646 \$21,957,127 \$24,336,660 \$21,898,886 \$24,687,228 \$0 \$0 \$0 Other Funds Money Market Accounts/Repos (A) 83,436,471 59,793,048 59,793,048 62,964,838 62,964,838 62,964,838 62,964,838 68,382,825 48,382,825	Corporate Bonds (D)									
Other Funds 83,436,471 59,793,048 59,793,048 62,964,838 62,964							\$0	\$0	\$0	\$0
Money Market Accounts/Repos (A) 83,436,471 59,793,048 59,793,048 62,964,838 62,964,838 Freasury Notes 71,159,729 71,237,730 71,232,617 68,392,760 68,382,825 Agency Securities (B) 23,167,627 23,105,214 23,094,254 23,105,214 22,884,651 Total \$177,763,827 \$154,135,992 \$154,119,919 \$154,462,812 \$154,232,314 - - \$0 \$0		,,	. ,,	, ,	. ,,	. ,,	40		•	
Treasury Notes 71,159,729 71,237,730 71,232,617 68,392,760 68,382,825 Agency Securities (B) 23,167,627 23,105,214 23,094,254 23,105,214 22,884,651 Total \$177,763,827 \$154,135,992 \$154,119,919 \$154,462,812 \$154,232,314 - - \$0 \$0		00 400 474	E0 700 040	F0 700 040	00.004.000	00.004.000				
Agency Securities (B) 23,167,627 23,105,214 23,094,254 23,105,214 22,884,651 22,884,651 5104,705,3827 \$154,135,992 \$154,119,919 \$154,462,812 \$154,232,314 \$0 \$0 \$0										
Total \$177,763,827 \$154,135,992 \$154,119,919 \$154,462,812 \$154,232,314 \$0 \$0 \$0										1
									r.	ro.
Janu Iviai \$000,333,124 \$030,410,032 \$000,402,021 \$003,101,415 \$013,330,024 \$0 \$0 \$0										
	Grand Total	\$000,939, <i>1</i> 24	Φ090,415,059	\$005,40Z,82 <i>I</i>	Φ009,/01,4/5	\$079,396,U24	\$0	\$0	\$0	\$0

LSU System Investment Summary For the Year Ended December 31, 2013

	I			Ended December	,		2010011		10010011
	As of 7/1/2013		/30/2013		2/31/2013	As of 3/			/30/2014
Fund Description	Value	Cost	Market Value	Cost	Market Value	Cost	Market Value	Cost	Market Value
LSUHSC Shreveport									
Current Funds									
Cash/Sweeps S.	\$110,075,575	\$76,718,346	\$76,718,346	\$112,197,249	\$112,197,249				
Cash/Sweeps C.	\$26,620,738	\$22,245,159	\$22,245,159	\$7,218,243	\$7,218,243				
Cash/Sweeps H.	\$21,061,089	\$17,852,878	\$17,852,875	\$15,691,570	\$15,691,570				
	4=1,001,000	* · · · , · · · · · · · · · · · · · · ·	¥, = = = , = . =	* . • , • • · , • · ·	4 . 2 , 2 2 . , 2				
Cash/Sweeps	\$157,757,402	\$116,816,383	\$116,816,380	\$135,107,062	\$135,107,062	\$0	\$0	\$0	\$0
Agency Securities (B)	\$26,820,103	\$23,244,743	\$22,050,023	\$23,244,822	\$21,466,500	**	**	44	**
Municipal Bonds (E)	\$4,785,325	\$2,559,840	\$2,483,331	\$1,686,004	\$1,611,939				
Corporate Bonds (D)	\$9,350,900	\$5,164,089	\$5,181,646	\$5,439,819	\$5,424,912				
US Gov Related Securities	φ9,330,900		\$245,293	\$2,700,168	\$2,679,225				
	A400 =40 =00	\$245,266				•		•	**
Total	\$198,713,730	\$148,030,321	\$146,776,673	\$168,177,875	\$166,289,638	\$0	\$0	\$0	\$0
Endowment Funds									
Cash/Sweeps	\$7.549.240	\$3,941,614	\$3,941,614	\$3,946,657	\$3.946.657				
Agency Securities (B)	\$5.631.998	\$0,941,014	\$0,941,014	\$0,940,037	\$0,940,037				
Equity Securities (C)	\$4,167,234	\$7,650	\$9,364	\$7,650	\$10,096				
Bond Mutual Funds	\$6,734,524	\$0	\$0	\$0	\$0				
Mutual Funds	\$0	\$51,740,620	\$52,027,467	\$52,324,112	\$53,728,069				
Municipal Bonds (E)	\$13,640,860			\$0	\$0				
Corporate Bonds (D)	\$18,096,287			\$0	\$0				
US Gov Related Securities				\$0	\$0				
Total	\$55,820,143	\$55,689,884	\$55,978,445	\$56,278,419	\$57,684,822	\$0	\$0	\$0	\$0
Other Francis	. , ,		. , ,	. , ,	. , ,	•	·	•	·
Other Funds		•	••	**		•	•	•	**
Total	\$0	\$0	\$0	\$0	\$0	\$0	\$0	\$0	\$0
Grand Total	\$254,533,873	\$203,720,205	\$202,755,118	\$224,456,294	\$223,974,460	\$0	\$0	\$0	\$0
LSUHCSD									
Current Funds									
Cash/Sweeps	\$90,831,093	\$98,468,961	\$98,468,961	\$107,433,752	\$107,433,752				
Total	\$90,831,093	\$98,468,961	\$98,468,961	\$107,433,752	\$107,433,752	\$0	\$0	\$0	\$0
	, , ,	, , ,	, , ,	, ,	, , , , , ,	* -	•	•	•
Endowment Funds									
Total	\$0	\$0	\$0	\$0	\$0	\$0	\$0	\$0	\$0
Total	φu	φU	φU	φU	ψU	φU	ψU	φu	φU
Other Funds									
Cash/Sweeps	\$6,693,529	\$6,913,826	\$6,913,826	\$7,191,959	\$7,191,959				
Money Market Accounts/Repos (A)	\$8,155,874	\$8,191,682	\$8,191,682	\$8,367,768	\$8,367,768				
Equity Securities (C)	\$448,136	\$4,988	\$426,758	\$4,988	\$501,952				
US Gov Related Securities	\$286,109	\$251,411	\$251,411	\$80,492	\$80,492				
Total	\$15,583,648	\$15,361,907	\$15,783,677	\$15,645,207	\$16,142,171	\$0	\$0	\$0	\$0
Grand Total	\$106,414,741	\$113,830,868	\$114,252,638	\$123,078,959	\$123,575,923	\$0	\$0	\$0	\$0
LSU - Shreveport	Ţ. () , , . - 1	÷1.0,000,000	\$1.1. <u>j</u> 202,000	Ţ ,,,,,,,,,,,,,,,,,,,,,,,,,,,,,,,,	\$ C, C . C, S _ C	Ψ	Ψ	Ψ0	Ψ0
Current Funds *	# 000 155	MO 0 10 05=	00 0 10 00=	Ø=0.4.055	# =04.055				
Cash/Sweeps	\$286,198	\$3,248,927	\$3,248,927	\$531,853	\$531,853				
Money Market Accounts/Repos (A)	\$50,089	\$10,020	\$10,020	\$10,031	\$10,031				
Certificates of Deposit	\$100,000	\$100,000	\$100,000	\$100,000	\$100,000	_			
Total	\$436,287	\$3,358,947	\$3,358,947	\$641,884	\$641,884	\$0	\$0	\$0	\$0
Endowment Funds									
Cash/Sweeps	\$49,485	\$50,773	\$50,773	\$50.787	\$50.787				
Total	\$49,485	\$50,773	\$50,773	\$50,787	\$50,787	\$0	\$0	\$0	\$0
I Otal	Ф43,40 3	φυ,//3	φυυ,//3	φυ υ,/ 0/	φυυ,/ο/	φU	φu	φu	ψU
Other Funda									
Other Funds									
Cash/Sweeps	\$267,839	\$274,809	\$274,809	\$274,881	\$274,881				
Total	\$267,839	\$274,809	\$274,809	\$274,881	\$274,881	\$0	\$0	\$0	\$0
Grand Total	\$753,611	\$3,684,529	\$3,684,529	\$967,552	\$967,552	\$0	\$0	\$0	\$0
			•						
System Total	\$1,028,661,949	\$1,011,650,661	\$1,006,155,112	\$1,038,204,280	\$1,027,913,959	\$0	\$0	\$0	\$0
	+ 1,020,001,040	, , , , , , , , , , , , , , , , , , , ,	+ .,000,.00,112	+ 1,000,20 1,200	Ţ.,UZ.,U.U,UU	ΨΟ	ΨΟ	ΨŪ	ΨŪ

^{*}LSUS has a total of \$3,168,748 with LSU Baton Rouge Campus for investment purposes.

- BENCHMARK NOTES (Example Only)

 (A) Benchmarked against 90 day T-Bill

 (B) Benchmarked against Barclay's US Agg Bond TR USD

 (C) US equities benchmarked against Russell 3000 and international against MSCI emerging markets

 (D) Benchmarked against XYZ

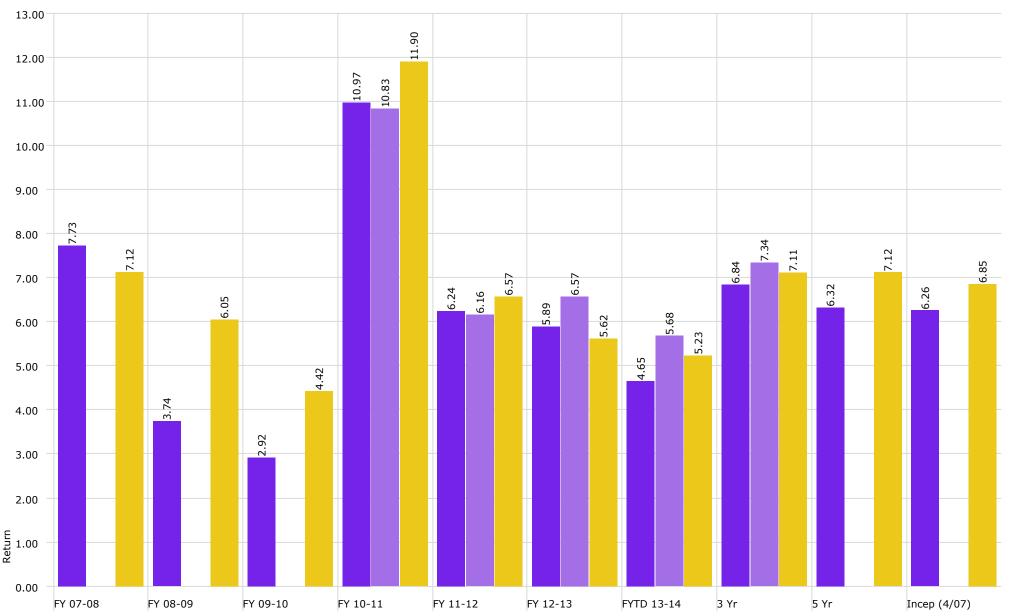
 (E) Benchmarked against XYZ

Disclaimer: Pursuant to PM-9, corporate bonds/notes only available for investment beginning 7-1-2011. Louisiana law provides for restrictions on maturity and allocation and may effect benchmark comparisons.

University Endowed Benchmark



Investment Management Program Endowed Accounts Total Return

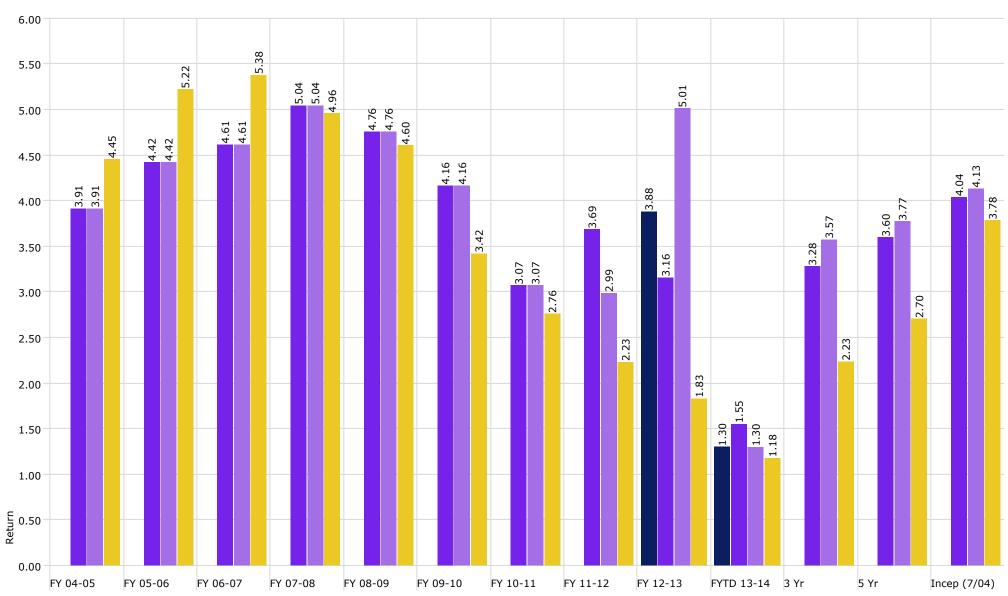


University Osher Endowment

University Endowment

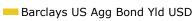


Investment Management Program Non Endowed Account (ex CDs) **Realized Yield**



University NAP YId

University HAP Yld

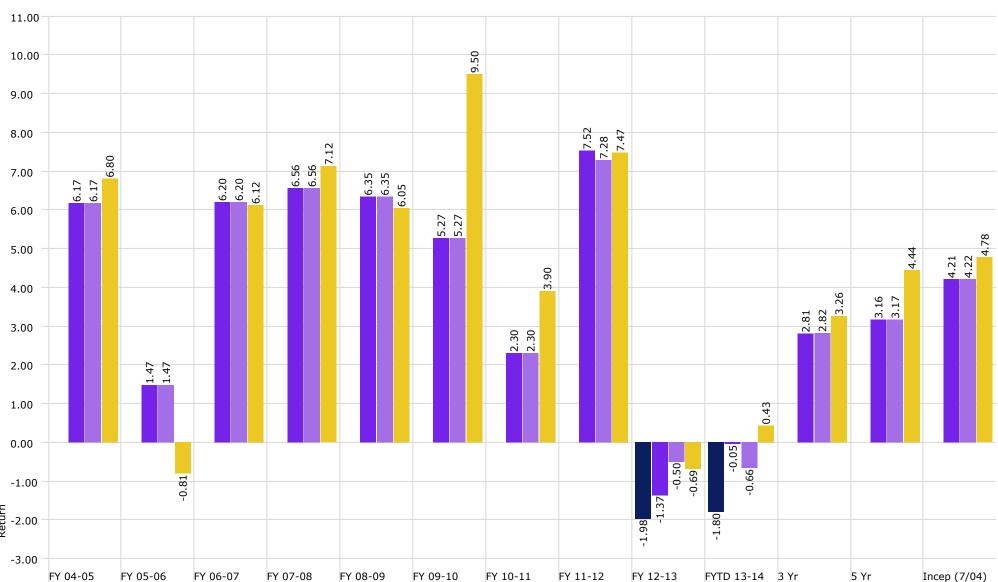


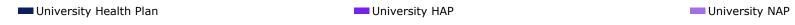
University Health Plan Yld

Source: Morningstar Direct



Investment Management Program Non Endowed Account (ex CDs) Total Return





Barclays US Agg Bond TR USD

Source: Morningstar Direct